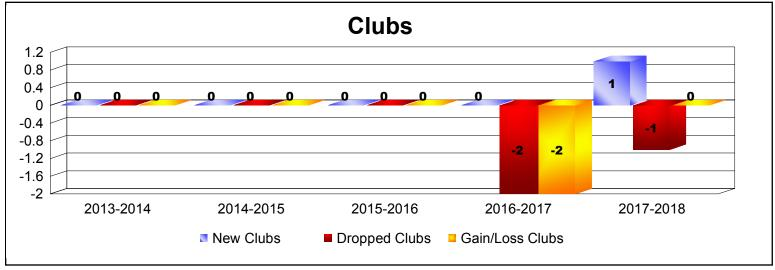
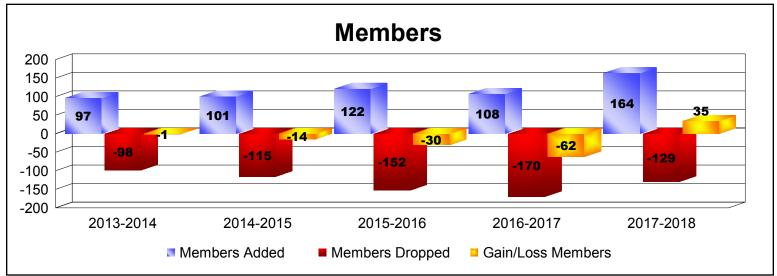
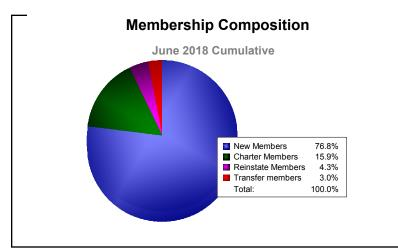
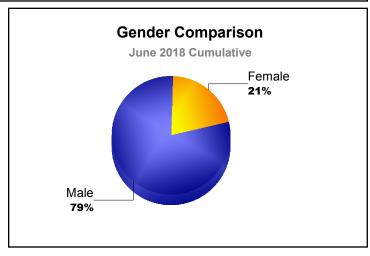
District 9 NE As of June 2018 Cumulative

Year	New Clubs	Dropped Clubs	Gain/ Loss Clubs	New Members	Charter Members	Reinstate Members	Transfer Members	Total Member Added	Total Members Dropped	Gain/ Loss Members
2013-2014	0	0	0	90	2	3	2	97	-98	-1
2014-2015	0	0	0	96	0	1	4	101	-115	-14
2015-2016	0	0	0	113	1	3	5	122	-152	-30
2016-2017	0	-2	-2	102	0	4	2	108	-170	-62
2017-2018	1	-1	0	126	26	7	5	164	-129	35
Average	0	-1	0	105	6	4	4	118	-133	-14









MBR0065 Page 1 of 1 8/27/2018 9:24:20AM